What is Starfish

Starfish makes it easy to find your instructors, advisors, and other services that can support you while you're a student at Seattle Colleges. Schedule appointments online and connect with the people and services you need to succeed.

Use Starfish to:

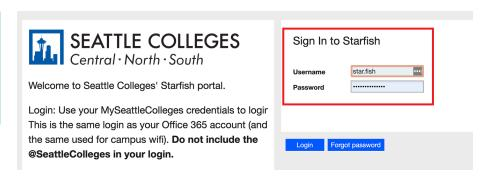
- Schedule advising appointments and find information about drop-in advising hours.
- Make appointments with tutors and find information about drop-in tutoring services.
- Access information about student support services on campus.
- View your current instructors and courses.
- Find digital to-do items and checklists assigned by your advisors.
- View all messages sent from advisors, instructors, and other services through Starfish.

How do I access Starfish?

- Look for the Starfish icon on the Current Students page of your campus website.
- Use a quick link: northseattle.edu/starfish | seattlecentral.edu/starfish | southseattle.edu/starfish

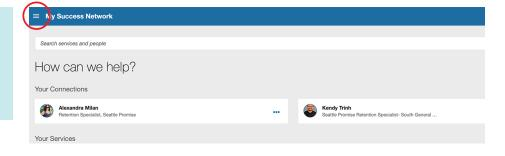
Sign In

Use your MySeattleColleges username and password. They're the same ones you use to access campus WiFi.



Navigate

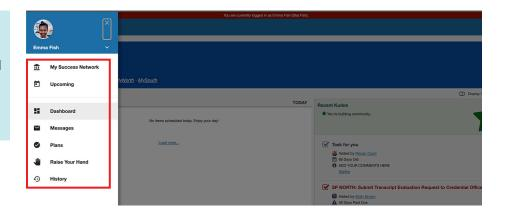
Use the menu icon in the top left to navigate to the other sections of your Starfish account.





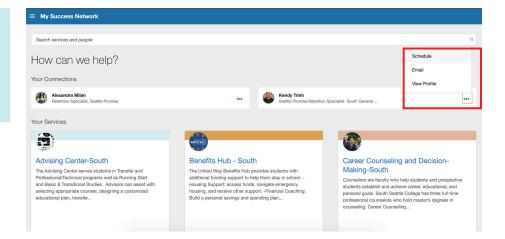
Explore

See messages, plans, upcoming appointments, and your dashboard, including: to-dos, kudos, referrals, and other notifications.

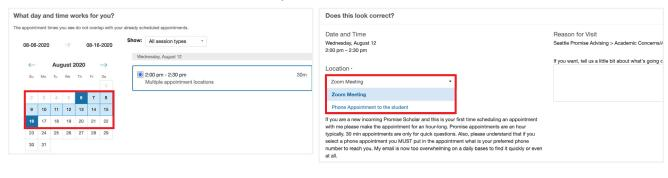


Schedule

View and make appointments with your advisor, instructors, and other campus services in your My Success Network.



Choose a time and location that works best for you.



Questions? Visit itservices.seattlecolleges.edu/starfish